Use With: OM-03989 MR-03991



PUMP MODEL RD3A32-B



PARTS LIST WITH PERFORMANCE CURVE

THE GORMAN-RUPP COMPANY • MANSFIELD, OHIO

www.grpumps.com

GORMAN-RUPP OF CANADA LIMITED • ST. THOMAS, ONTARIO, CANADA Printed in U.S.A.

 $^{\odot}$ 2008 The Gorman-Rupp Company

Register your new Gorman-Rupp pump online at www.grpumps.com

Valid serial number and e-mail address required.

RECORD YOUR PUMP MODEL AND SERIAL NUMBER

Please record your pump model and serial number in the spaces provided below. Your Gorman-Rupp distributor needs this information when you require parts or service.

Pump Model:

Serial Number:

PERFORMANCE CURVE – SECTION A

RECORDING MODEL AND SERIAL NUMBERS

Please record the pump model and serial number in the spaces provided below and in the separate <u>Installation/Operation Manual</u> accompanying your pump. Your Gorman-Rupp distributor needs this information when you require parts or service.

Pump Model:

Serial Number:

WARRANTY INFORMATION

The pump warranty is provided as part of Gorman-Rupp's support program for customers who operate and maintain their equipment as described in this manual and other accompanying literature. Please note that should the equipment be abused or modified to change its performance beyond the original factory specifications, the warranty will become void and any claim will be denied.

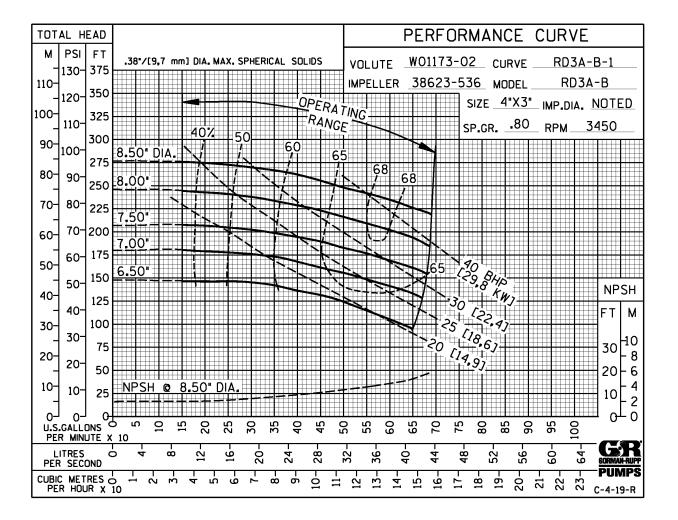
PERFORMANCE CURVE

The performance curve on the following page is based on 70° F (21° C) clear water at sea level, corrected to 0.80 specific gravity, with minimum suction lift. Since pump installations are seldom identical, your performance may be different due to such factors as viscosity, specific gravity, elevation, temperature, and impeller trim.

If your pump serial number is followed by an "N", your pump is **NOT** a standard production model. Contact the Gorman-Rupp Company to verify performance or part numbers.

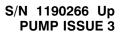


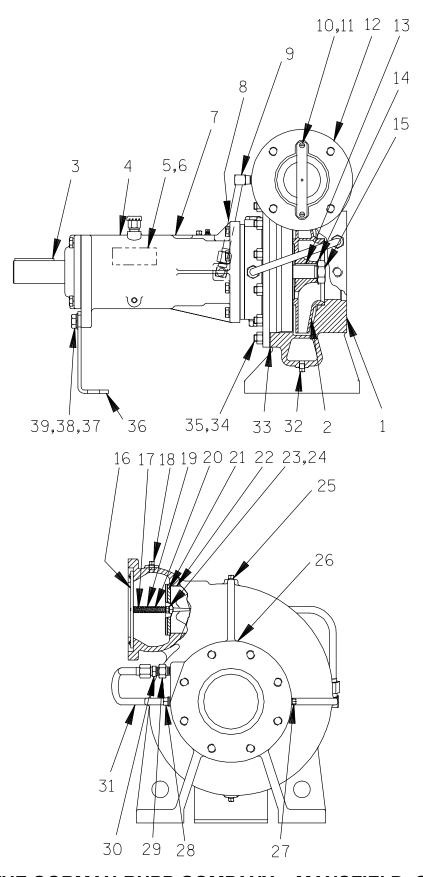
Pump speed and operating condition points must be within the continuous performance range shown on the curve(s).



Performance Curve – Model RD3A32–B

This Page Intentionally Blank





 THE GORMAN-RUPP COMPANY

 MANSFIELD, OHIO
 GORMAN-RUPP OF CANADA LIMITED
 ST. THOMAS, ONTARIO, CANADA
 Printed in U.S.A.
 © Copyright by the Gorman-Rupp Company

 1 of 5

 Printed in U.S.A.
 Page 120.3 A20

 Page 120.3 A20
 Page 120.3 A20

 Operation
 Page 120.3 A20

PUMP ISSUE 3

PARTS LIST Pump Model RD3A32-B

If your pump serial number is followed by an "N", your pump is NOT a standard production model. Contact the Gorman-Rupp Company to verify part numbers.

ITEM NO.	PART NAME	PART NUMBER	MAT'L CODE	QTY	ITEM PART NAME PART MAT'L (NO. NUMBER CODE	QTY
1	PUMP CASING	W01173-02	10140	1	26 SUCTION STICKER 6588AG	1
2 *	IMPELLER	38623-53 6	13048	1	27 PIPE PLUG P02 15079	1
з *	SHAFT KEY	N0611	15990	1	28 PIPE PLUG P06 15079	1
4	BRG HOUSING ASSY	R12853-02		1	29 STRAINER 26841-094	1
5	NAME PLATE	2613DZ	13990	1	30 CONNECTOR 25812-214	1
6	DRIVE SCREW	BM#04-03	17000	2	31 SUCT TUBE ASSY 46335-076	1
7	LUBE DECAL	38816-081		1	32 PIPE PLUG P02 15079	1
8	DISCH TUBE ASSY	46335-063		1	33 * PUMP CASING GASKET R12531 19060	1
9	MALE ELBOW	25812-011		1	34 STUD C0807 15991	12
10	SCREW	21513-314		2	35 HEX NUT D08 15991	12
11	T-TYPE LOCKWASHER	AL04	17170	2	36 BEARING HSG SUPPORT R12852-01 15990	1
12	DISCHARGE STICKER	6588BJ		1	37 HEX HD CAPSCREW B0805 15991	2
13 *	IMPELLER KEY	N0403	15990	1	38 LOCKWASHER J08 15991	2
14	BRG LOCKWASHER	23962-519		1	39 FLAT WASHER K08 15991	2
15	IMPELLER NUT	K75776	15111	1	NOT SHOWN:	
16	GUIDE	K86489	15991	1	* DISCH CHK VALVE GSKT 11589GA 19060	1
17	VALVE STEM	K86487	15991	1	* DISCH FLANGE GASKET N14147 19060	1
18	PIPE PLUG	P02	15079	1	INSTRUCTION TAG 38817-011	1
19	DISCH VALVE SPRING	K86490		1	ROTATION DECAL 2613M	1
20	VALVE STEM	K86488	15991	1	BEARING TAG 6588ABB	1
21	O-RING	25152-335		1	G-R DECAL GR-03	1
22	DISCHARGE VALVE	38345-629	13047	1	OPTIONAL:	
23	HEX NUT	D#10S	15991	1	COMPANION FLANGES (SUCT AND DISCHARGE	<u>:</u>)
24	T-TYPE LOCKWASHER	AK#10	15991	1	-COMPANION FLG KIT K33850	1
25	PIPE PLUG	P02	15079	1	BRONZE IMPELLER T06235-22 14150	1

* INDICATES PARTS RECOMMENDED FOR STOCK

↑ ALL ROTO-PRIME[®] IMPELLERS ARE TRIMMED.

THE GORMAN-RUPP COMPANY • MANSFIELD, OHIO GORMAN-RUPP OF CANADA LIMITED • ST. THOMAS, ONTARIO, CANADA

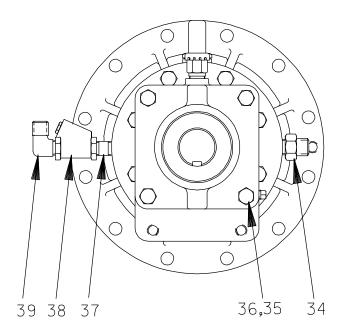
Page 120.3 A20

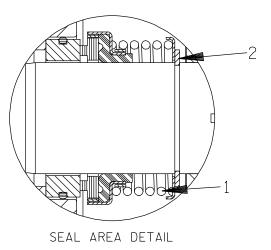
2 of 5

©Copyright by the Gorman-Rupp Company

Printed in U.S.A.

S/N 1190266 UP PUMP ISSUE 3





3 9 10 11 12 13 14 15 16 17,18 19 20 5 8 4 6 21 22 Repp C 1 23 24 27 26 25 32 30,29,28 33 31

THE GORMAN-RUPP COMPANY ● MANSFIELD, OHIO GORMAN-RUPP OF CANADA LIMITED ● ST. THOMAS, ONTARIO, CANADA © Copyright by the Gorman-Rupp Company Printed in U.S.A. © Copyright by the Gorman-Rupp Company Page 120.3 A20

S/N 1190266 UP PUMP ISSUE 3

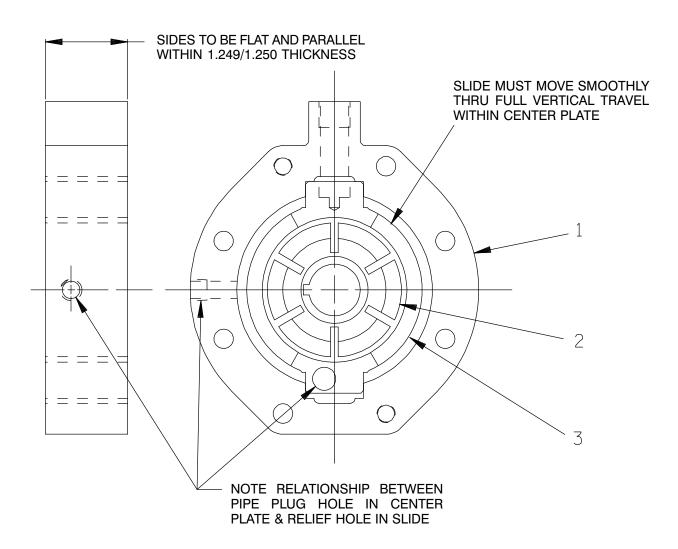
ITEM PART NAME NO.	PART NUMBER	MAT'L CODE	QTY	ITEM NO.	PART NAME		MAT'L CODE	QTY
1 $*$ SEAL ASSEMBLY	25271-921		1	25	† CENTER PLATE GAS	SKET N14145	18010	2
2 SEAL RETAINING RING	24124-243		1	26	PIPE PLUG	P06	15079	1
3 BEARING CAP	R12770-02	10010	1	27	* CENTER PLATE GAS	SKET N14145	18010	1
4 BEARING LOCK NUT	23962-011		1	28	HEX HD CAPSCREV	V B0612	15991	8
5 $*$ BEARING CAP GASKET	N18938-01	18000	1	29	LOCKWASHER	J06	15991	8
6 TAB WASHER	23962-511		1	30	DOWEL PIN	21133-073		2
7 $*$ Outboard Bearing	23282-011		1	31	* OIL SEAL	25227-240		1
8 AIR VENT	S1703		1	32	PIPE PLUG	P02	15079	1
9 BEARING HOUSING	W01172-03	11010	1	33	* OIL SEAL	25227-240		1
10 * IMPELLER SHAFT	T08467-02	15010	1	34	MALE CONNECTOR	25812-214		1
11 $*$ BALL BEARING	23282-010		1	35	HEX HD CAPSCREV	V B0605	15991	4
12 BEARING RET RING	24124-245		1	36	LOCKWASHER	J06	15991	4
13 PIPE PLUG	P02	15079	1	37	PIPE NIPPLE	T0606	15079	1
14 AIR VENT	S2162		1	38	CHECK VALVE	26641-512		1
15 * SPACER PLATE GASKE	Г N14144	18000	1	39	MALE ELBOW	25812-011		1
16 SPACER PLATE	N14129-02	11010	1	NOT	SHOWN:			
17 PRESS REG SPRING CA	AP K68064	15991	1		PIPE PLUG	P02	15079	1
18 * SPRING CAP GASKET	K86067		1	OPTI	ONAL:			
19 $*$ PRESS REG SPRING	K76301		1		SST IMPELLER SHA	FT T08467-02	17080	1
20 BODY COVER	T07826-04	10140	1		• OIL LUBE BEARING			
21 st rotor woodruff ke	Y K61559	15990	1		HOUSING ASSEMBI	LY 44143-098		1
22 $*$ ROTOR BLADE	K79300-22		6		-INBOARD BEARIN	G S1088		1
23 GROUP GRIND	LK05418		1		-OUTBOARD BEAR	ING S1077		1
24 $*$ Locating Pin	21154-666		1	I	-OIL CUP	26713-051		1

PARTS LIST R12853–02 Bearing Housing Assembly

* INDICATES PARTS RECOMMENDED FOR STOCK

- † 2 GASKETS REQUIRED WHEN ROTOR OR SLIDE IS THICKER THAN CENTER PLATE.
- ALL OTHER COMPONENTS SAME AS STANDARD BEARING HOUSING ASSEMBLY.

S/N 1190266 UP PUMP ISSUE 3



PARTS LIST LK05418 Group Grind

ITEM NO.	PART NAME	PART NUMBER	MAT'L CODE	QTY
1 2	CENTER PLATE ROTOR	NOT AVAILABLE NOT AVAILABLE		1
3	SLIDE	NOT AVAILABLE		1

NOTE: THE GROUP GRIND MUST BE REPLACED AS A COMPLETE UNIT: INDIVIDUAL PIECE PARTS ARE NOT SOLD SEPARATELY.

THE GORMAN-RUPP COMPANY • MANSFIELD, OHIO

GORMAN-RUPP OF CANADA LIMITED • ST. THOMAS, ONTARIO, CANADA Printed in U.S.A.

©Copyright by the Gorman-Rupp Company

5 of 5

For U.S. and International Warranty Information, Please Visit www.grpumps.com/warranty or call: U.S.: 419–755–1280 International: +1–419–755–1352

For Canadian Warranty Information, Please Visit www.grcanada.com/warranty or call: 519-631-2870

THE GORMAN-RUPP COMPANY

MANSFIELD, OHIO GORMAN-RUPP OF CANADA LIMITED

ST. THOMAS, ONTARIO, CANADA