Use With: OM-03989 MR-03991



PUMP MODEL RD2A31—BAR

MANUAL PART 2 of 3

PARTS
LIST
WITH
PERFORMANCE CURVE

Register your new Gorman-Rupp pump online at www.grpumps.com

Valid serial number and e-mail address required.

RECORD YOUR PUMP MODEL AND SERIAL NUMBER

Please record your spaces provided b needs this information	elow. Your	Gorman-Rupp	distributor
Pump Model:			
Serial Number:			

RD SERIES PUMP PL—04072

PERFORMANCE CURVE - SECTION A

RECORDING MODEL AND SERIAL NUMBERS

Please record the pump model and serial number in the spaces provided below and in the separate <u>Installation/Operation Manual</u> accompanying your pump. Your Gorman-Rupp distributor needs this information when you require parts or service.

Pump Model:		
Serial Number:		

WARRANTY INFORMATION

The pump warranty is provided as part of Gorman-Rupp's support program for customers who operate and maintain their equipment as described in this manual and other accompanying literature. Please note that should the equipment be abused or modified to change its performance beyond the original factory specifications, the warranty will become void and any claim will be denied.

PERFORMANCE CURVES

The performance curves on the following page are based on 70° F (21° C) clear water at sea level, corrected to 0.80 specific gravity, with minimum suction lift. Since pump installations are seldom identical, your performance may be different due to such factors as viscosity, specific gravity, elevation, temperature, and impeller trim.

If your pump serial number is followed by an "N", your pump is **NOT** a standard production model. Contact the Gorman-Rupp Company to verify performance or part numbers.



Pump speed and operating condition points must be within the continuous performance range shown on the curve(s).

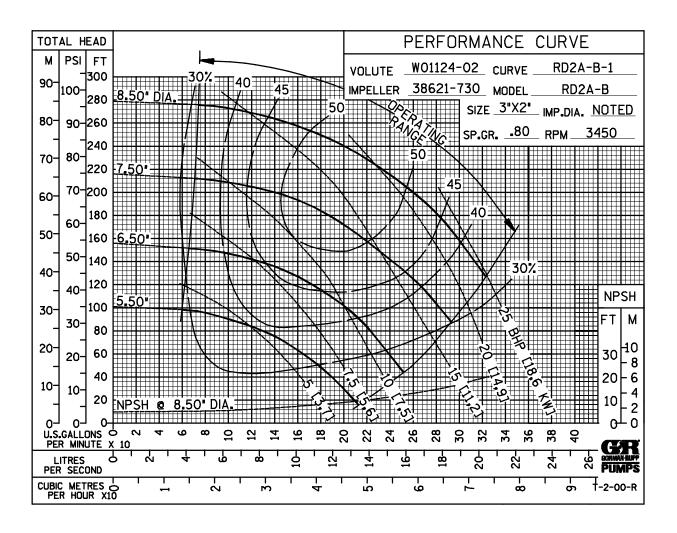
PAGE A — 1 PART LIST MANUAL

PL-04072 RD SERIES PUMP

This Page Intentionally Blank

PARTS LIST MANUAL PAGE A – 2

RD SERIES PUMP PL—04072

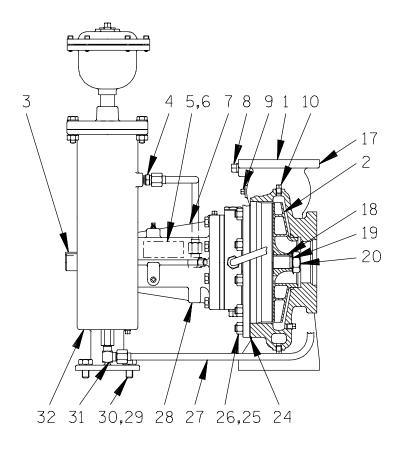


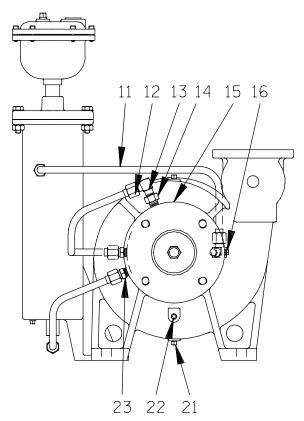
Performance Curve — Model RD2A31—BAR

PAGE A - 3 PART LIST MANUAL

B RD2A31-BAR

S/N 1223795 Up PUMP ISSUE 2





THE GORMAN-RUPP COMPANY • MANSFIELD, OHIO

RD2A31-BAR

S/N 1223795 Up PUMP ISSUE 2

PARTS LIST Pump Model RD2A31—BAR

If your pump serial number is followed by an "N", your pump is **NOT** a standard production model. Contact the Gorman-Rupp Company to verify part numbers.

ITEM NO.	PART NAME	PART NUMBER	MAT'L CODE	QTY	ITEM NO.	PART NAME	PART NUMBER	MAT'L CODE	QTY
1	PUMP CASING	W01124-02	11010	1	22	PIPE PLUG	P02	15079	1
2 *	IMPELLER	38621-730	13048	1	23	CONNECTOR	25812-214		1
3 *	SHAFT KEY	N0406	15990	1	24 🤻	* PUMP CASING GASKET	R12531	20000	1
4	CONNECTOR	25812-214		1	25	STUD	C0807	15991	12
5	NAME PLATE	2613DZ	13990	1	26	HEX NUT	D08	15991	12
6	DRIVE SCREW	BM#04-03	17000	2	27	RETURN TUBE	46335-083		1
7	LUBE DECAL	38816-081		1	28	BRG HOUSING ASSY	44143-101		1
8	PIPE PLUG	P06	15079	1	29	HEX HD CAPSCREW	B0805	15991	2
9	PIPE PLUG	P02	15079	1	30	LOCKWASHER	J08	15991	2
10	PIPE PLUG	P02	15079	1	31	MALE ELBOW	25812-011		1
11	DISCH TUBE ASSY	46335-057		1	32	AIR RELEASE VALVE	GRP33-06A		1
12	SUCT TUBE ASSY	46335-072		1	NOT 9	SHOWN:	G	•	•
13	MALE ELBOW	25812-011		1		* DISCH CHK VALVE GSKT	11589GA	18000	- 1
14	STRAINER	26841-094		1					
15	SUCTION STICKER	6588AG		1	7	* DISCH FLANGE GASKET	_	18000	1
16	PIPE PLUG	P02	15079	1		INSTRUCTION TAG	38817-011		1
17	DISCHARGE STICKER	6588BJ		1		ROTATION DECAL	2613M		1
18 *	IMPELLER KEY	K79328-23	15990	1	OPTIO	ONAL:			
19	LOCKWASHER	23962-506		1		COMPANION FLANGES (SUCT AND DIS	SCH)	
20	IMPELLER NUT	K75775	15111	1		-COMPANION FLG KIT	K33849		1
21	PIPE PLUG	P02	15079	1		STEEL TUBING KIT	48263-502		1

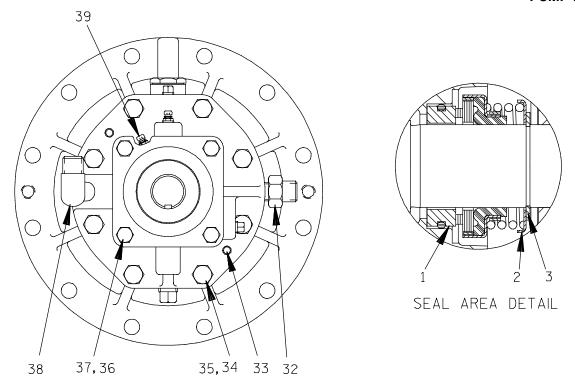
^{*} INDICATES PARTS RECOMMENDED FOR STOCK

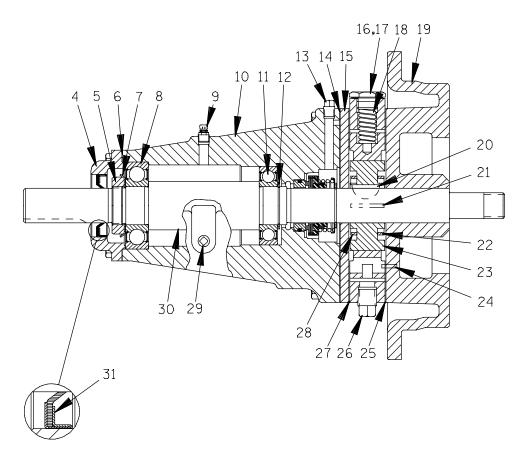
[†] ALL ROTO-PRIME® IMPELLERS ARE TRIMMED.

[•] SEE ACCOMPANYING LITERATURE FOR INDIVIDUAL PARTS, MAINTENANCE AND REPAIR.

B RD2A31-BAR

S/N 1223795 Up PUMP ISSUE 2





THE GORMAN-RUPP COMPANY • MANSFIELD, OHIO

Printed in U.S.A.

RD2A31-BAR

S/N 1223795 Up PUMP ISSUE 2

PARTS LIST 44143-101 Bearing Housing Assembly

ITEM PART NAME NO.	PART NUMBER	MAT'L CODE	QTY	ITEM NO.	PART NAME	PART NUMBER	MAT'L CODE	QTY
1 * SEAL ASSEMBLY	25271-192		1	26	PIPE PLUG	P06	15079	1
₂ * SPRING CTR WASHER	25273-266		1	27	* CENTER PLATE GASKI	ET N14145	18010	1
3 SEAL RETAINING RING	S700		1	28	BLADE SPACER	K74031	15030	1
4 BEARING CAP	N14130	10010	1	29	PIPE PLUG	P02	15079	1
5 BEARING LOCK NUT	S301		1	30	* IMPELLER SHAFT	T07888	15010	1
6 ★ BEARING CAP GASKET	K74033	18000	1	31	* OIL SEAL	25227-230)	1
7 TAB WASHER	S302		1	32	CONNECTOR	25812-214		1
8 * OUTBOARD BEARING	23282-008		1	33	DOWEL PIN	21133-073	3	2
9 AIR VENT	S2162		1	34	HEX HD CAPSCREW	B0612	15991	8
10 BEARING HOUSING	T02990	11010	1	35	LOCKWASHER	J06	15991	8
11 * BALL BEARING	23257-012		1	36	HEX HD CAPSCREW	B0504	15991	4
12 BEARING RET RING	S248		1	37	LOCKWASHER	J05	15991	4
13 PIPE PLUG	P02	15079	1	38	MALE ELBOW	25812-011		1
14 * SPACER PLATE GASKET	N14144	18000	1	39	AIR VENT	S2162		1
15 SPACER PLATE	N14129	11010	1					
16 PRESS REG SPRING CA	P K68064	15991	1	OPTI	ONAL:			
17 * SPRING CAP GASKET	K86067		1		SST IMPELLER SHAFT	T07888	17080	1
18 * PRESS REG SPRING	K76301		1		 OIL LUBE BEARING 	44143-109)	1
19 BODY COVER	T07826-02	11010	1		HOUSING ASSEMBLY			
20 * ROTOR WOODRUFF KE	/ K61559	15990	1		-INBOARD BEARING	S310		1
21 * ROTOR BLADE	K79300-20		6		-OUTBOARD BEARING	G 23275-008	3	1
22 ROTOR BLADE SPACER	K74031	15030	1		-OIL CUP	26713-051		1
23 GROUP GRIND	42212-013		1		GROUP GRIND WITH O	C.I. ROTOR		
24 [★] LOCATING PIN	21154-666		1		-C.I. GROUP GRIND	LK05266		1
25 † CENTER PLATE GASKET	N14145	18010	2	I	TEFLON SEAL	25271-743	3	1

^{*} INDICATES PARTS RECOMMENDED FOR STOCK

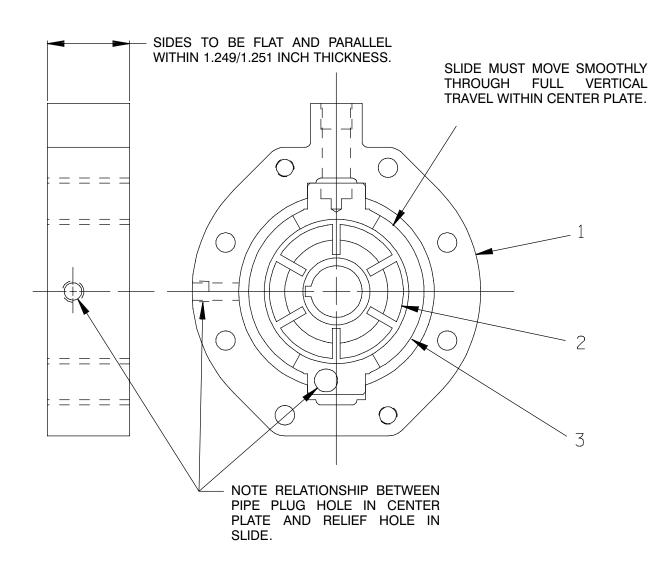
^{† 2} GASKETS REQUIRED WHEN ROTOR OR SLIDE IS THICKER THAN CENTER PLATE.

[•] ALL OTHER COMPONENTS SAME AS STANDARD BEARING HOUSING ASSEMBLY.

В RD2A31-BAR

> S/N 1223795 Up PUMP ISSUE 2

> > 5 of 5



PARTS LIST 42212-013 Group Grind

ITEM NO.	PART NAME	PART NUMBER	MAT'L CODE	QTY
1	CENTER PLATE	NOT AVAILABLE		1
2	ROTOR	NOT AVAILABLE		1
3	SLIDE	NOT AVAILABLE		1

NOTE: THE GROUP GRIND MUST BE REPLACED AS A COMPLETE UNIT: INDIVIDUAL PIECE PARTS ARE NOT SOLD SEPARATELY.

THE GORMAN-RUPP COMPANY • MANSFIELD, OHIO

For U.S. and International Warranty Information, Please Visit www.grpumps.com/warranty or call:

U.S.: 419-755-1280 International: +1-419-755-1352

For Canadian Warranty Information,
Please Visit www.grcanada.com/warranty
or call:
519-631-2870