Use With: OM-03989 MR-03991

PUBLICATION NUMBER PL-04072-03 October 27, 2015 Rev. A 11-7-2023



### PUMP MODEL RD2A31—BAR

MANUAL PART 2 of 3

PARTS
LIST
WITH
PERFORMANCE CURVE

**GORMAN-RUPP PUMPS** 

## Register your new Gorman-Rupp pump online at www.grpumps.com

Valid serial number and e-mail address required.

#### **RECORD YOUR PUMP MODEL AND SERIAL NUMBER**

Please record your spaces provided b needs this information	elow. Your	Gorman-Rupp	distributor
Pump Model:			
Serial Number:			

RD SERIES PUMP PL—04072

#### PERFORMANCE CURVE - SECTION A

### RECORDING MODEL AND SERIAL NUMBERS

Please record the pump model and serial number in the spaces provided below and in the separate <u>Installation/Operation Manual</u> accompanying your pump. Your Gorman-Rupp distributor needs this information when you require parts or service.

Pump Model:	
Serial Number:	

#### WARRANTY INFORMATION

The pump warranty is provided as part of Gorman-Rupp's support program for customers who operate and maintain their equipment as described in this manual and other accompanying literature. Please note that should the equipment be abused or modified to change its performance beyond the original factory specifications, the warranty will become void and any claim will be denied. For warranty information, please visit www.grpumps.com/warranty.

#### PERFORMANCE CURVE

The performance curve on the following page is based on 70°F (21°C) clear water at sea level, corrected to 0.80 specific gravity, with minimum suction lift. Since pump installations are seldom identical, your performance may be different due to such factors as viscosity, specific gravity, elevation, temperature, and impeller trim.

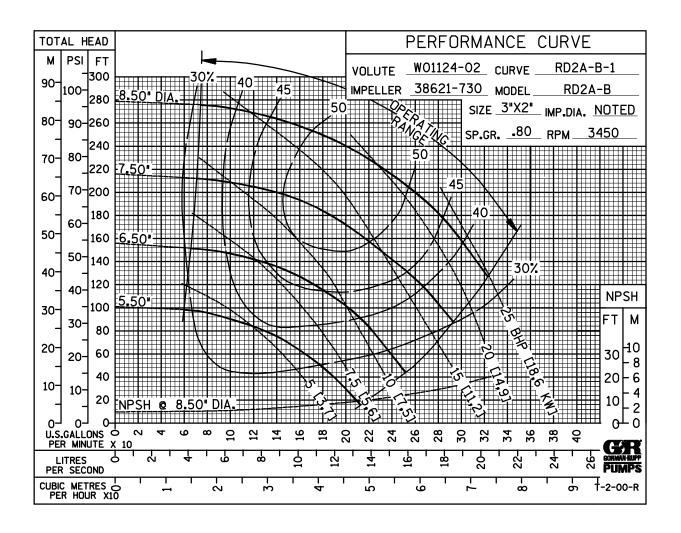
If your pump serial number is followed by an "N", your pump is **NOT** a standard production model. Contact the Gorman-Rupp Company to verify performance or part numbers.



Pump speed and operating condition points must be within the continuous performance range shown on the curve(s).

PAGE A - 1 PART LIST MANUAL

PL-04072 RD SERIES PUMP



#### Performance Curve — Model RD2A31—BAR

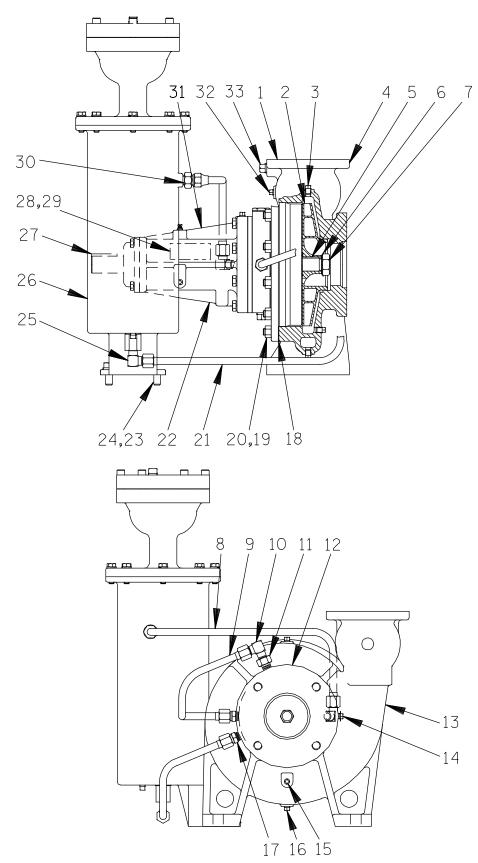
PARTS LIST MANUAL PAGE A – 2

RD SERIES PUMP PL-04072

This Page Intentionally Blank

PAGE A – 3 PART LIST MANUAL

#### S/N 1752846 Up PUMP ISSUE 3



#### **GORMAN-RUPP PUMPS**

**S/N 1752846 Up PUMP ISSUE 3** 

#### PARTS LIST Pump Model RD2A31—BAR

If your pump serial number is followed by an "N", your pump is **NOT** a standard production model. Contact the Gorman-Rupp Company to verify part numbers.

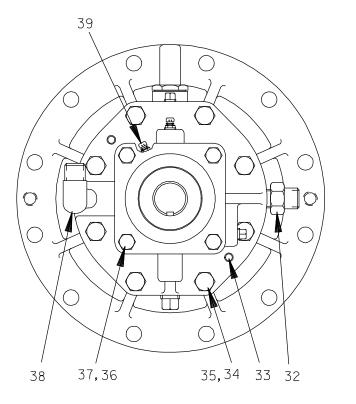
ITEM PART NAME NO.	PART NUMBER	QTY	ITEM PART NAME PART Q NO. NUMBER	TY
INO.  I PUMP CASING  † 2 * IMPELLER  I 3 PIPE PLUG  4 DISCHARGE STICKER  5 * IMPELLER KEY  6 LOCKWASHER  7 IMPELLER NUT  8 DISCH TUBE ASSY  9 SUCT TUBE ASSY  10 MALE ELBOW  11 STRAINER  12 SUCTION STICKER  13 G-R DECAL  I 14 PIPE PLUG  I 15 PIPE PLUG  I 16 PIPE PLUG  I 17 CONNECTOR  18 * PUMP CASING GASKET	SEE NOTE BELOW 38621-730 13048 P02 15079 6588BJ K79328-23 15990 23962-506 K75775 15111 46335-057 46335-072 25812-011 26841-094 6588AG GR-03 P02 15079 P02 15079 P02 15079 P02 15079 25812-214 R12531 19060	1 1 1 1 1 1 1 1 1 1 1 1 1 1 1 1 1 1 1	22 BRG HOUSING ASSY 44143—101 23 HEX HD CAPSCREW B0805 15991 24 LOCKWASHER J08 15991 25 MALE ELBOW 25812—011 26 ● AIR RELEASE VALVE GRP33—08A 27 * SHAFT KEY N0406 15990 28 NAME PLATE 2613DZ 13990 29 DRIVE SCREW BM#04—03 17000 30 CONNECTOR 25812—214 31 LUBE DECAL 38816—081 □ 32 PIPE PLUG P02 15079 □ 33 PIPE PLUG P06 15079 NOT SHOWN: DISCH CHK VALVE GSKT 11589GA 19060 N14226 19060 INSTRUCTION TAG 38817—011 ROTATION DECAL 2613M OPTIONAL:	1 2 2 1 1 1 1 2 1 1 1 1 1 1 1 1 1 1 1 1
p 19 STUD 20 HEX NUT 21 RETURN TUBE	15991 D08 15991 46335-083	12 12 1	COMPANION FLANGE KIT (SUCT AND DISCH) K33849 STEEL TUBING KIT 48263-502	1 1

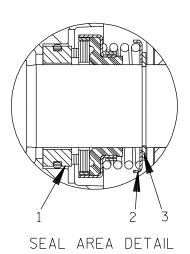
<sup>\*</sup> INDICATES PARTS RECOMMENDED FOR STOCK

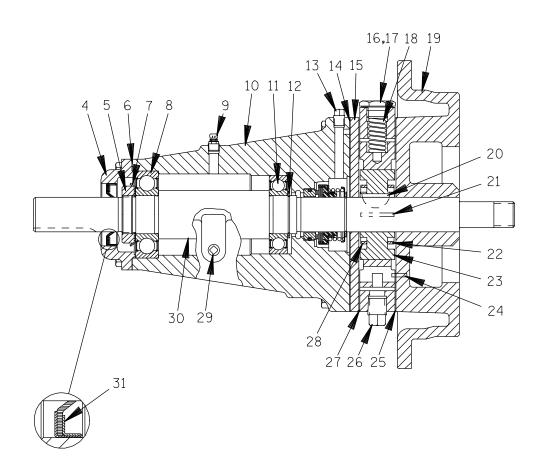
- † ALL ROTO-PRIME® IMPELLERS ARE TRIMMED.
- SEE ACCOMPANYING LITERATURE FOR INDIVIDUAL PARTS, MAINTENANCE AND REPAIR.

#### **GORMAN-RUPP PUMPS**

S/N 1752846 Up PUMP ISSUE 3







#### **GORMAN-RUPP PUMPS**

**S/N 1752846 Up PUMP ISSUE 3** 

#### PARTS LIST 44143—101 Bearing Housing Assembly

ITEM PART NAME NO.	PART NUMBER	QTY	ITEM PART NAME NO.	PART NUMBER	QTY
1 * SEAL ASSEMBLY 2 * SPRING CTR WASHER 3 SEAL RETAINING RING 4 BEARING CAP 5 BEARING LOCK NUT 6 * BEARING CAP GASKET 7 TAB WASHER 8 * OUTBOARD BEARING 9 AIR VENT 10 BEARING HOUSING 11 * BALL BEARING 12 BEARING RET RING 13 PIPE PLUG 14 * SPACER PLATE GASKET 15 SPACER PLATE 16 PRESS REG SPRING CAP 17 * SPRING CAP GASKET 18 * PRESS REG SPRING 19 BODY COVER 20 * ROTOR WOODRUFF KEY 21 * ROTOR BLADE 22 ROTOR BLADE 23 GROUP GRIND	K86067 K76301 T07826-02 11010 K61559 15990 K79300-20 K74031 15030 42212-013	1 1 1 1 1 1 1 1 1 1 1 1 1 1 1 1 1 1 1	† 25 * CENTER PLATE GASKET 26 PIPE PLUG 27 * CENTER PLATE GASKET 28 BLADE SPACER 29 PIPE PLUG 30 * IMPELLER SHAFT 31 * OIL SEAL 32 CONNECTOR 33 DOWEL PIN 34 HEX HD CAPSCREW 35 LOCKWASHER 36 HEX HD CAPSCREW 37 LOCKWASHER 38 MALE ELBOW 39 AIR VENT OPTIONAL: SST IMPELLER SHAFT  OIL LUBE BEARING HOUSING ASSEMBLY —INBOARD BEARING —OUTBOARD BEARING —OUTBOARD WITH C.I. I —C.I. GROUP GRIND	K74031 15030 P02 15079 T07888 15010 25227-230 25812-214 21133-073 B0612 15991 J06 15991 B0504 15991 J05 15991 25812-011 S2162 T07888 17080 44143-109 S310 23275-008 26713-051 ROTOR LK05266	2 1 1 1 1 1 2 8 8 4 4 1 1 1 1
24 * LOCATING PIN	21154-666	ı	TEFLON SEAL	25271-743	1

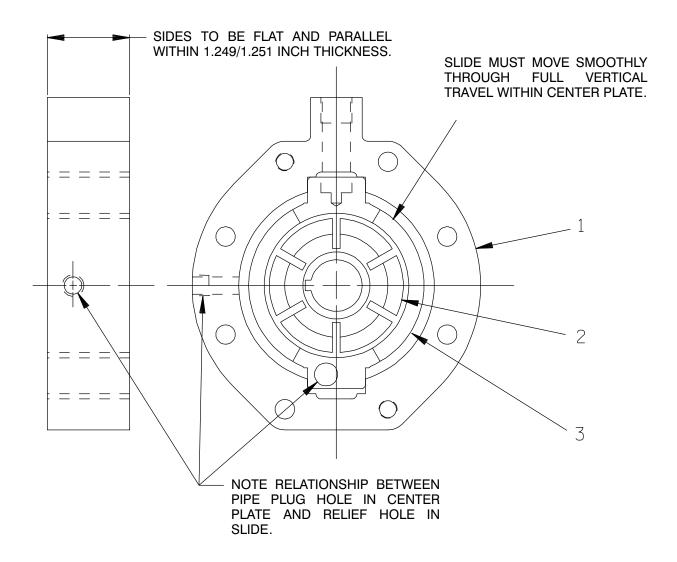
st INDICATES PARTS RECOMMENDED FOR STOCK

• ALL OTHER COMPONENTS SAME AS STANDARD BEARING HOUSING ASSEMBLY.

#### **GORMAN-RUPP PUMPS**

<sup>† 2</sup> GASKETS REQUIRED ON ONE FACE ONLY WHEN ROTOR OR SLIDE IS THICKER THAN CENTER PLATE.

**S/N 1752846 Up PUMP ISSUE 3** 



#### PARTS LIST 42212-013 Group Grind

ITEM NO.	PART NAME	PART NUMBER	MAT'L CODE	QTY
1	CENTER PLATE	NOT AVAILABLE		1
2	ROTOR	NOT AVAILABLE		1
3	SLIDE	NOT AVAILABLE		1

**NOTE:** THE GROUP GRIND MUST BE REPLACED AS A COMPLETE UNIT: INDIVIDUAL PIECE PARTS ARE NOT SOLD SEPARATELY.

#### **GORMAN-RUPP PUMPS**

# For Warranty Information, Please Visit www.grpumps.com/warranty or call:

U.S.: 419-755-1280

Canada: 519-631-2870

International: +1-419-755-1352