PARTS LIST WITH PERFORMANCE CURVE

THE GORMAN-RUPP COMPANY • MANSFIELD, OHIO www.grpumps.com

GORMAN-RUPP OF CANADA LIMITED • ST. THOMAS, ONTARIO, CANADA Printed in U.S.A.

©Copyright by the Gorman-Rupp Company

# PUMP MODEL RS3A31–BAR



Use With: OM-03989 MR-03991 PUBLICATION NUMBER PL-04077-02 Pump Issue 2 May 24, 1999 Rev. A 09/20/00

### Register your new Gorman-Rupp pump online at www.grpumps.com

Valid serial number and e-mail address required.

#### **RECORD YOUR PUMP MODEL AND SERIAL NUMBER**

Please record your pump model and serial number in the spaces provided below. Your Gorman-Rupp distributor needs this information when you require parts or service.

Pump Model:

Serial Number:

## **PERFORMANCE CURVE – SECTION A**

## RECORDING MODEL AND SERIAL NUMBERS

Please record the pump model and serial number in the spaces provided below and in the separate <u>Installation/Operation Manual</u> accompanying your pump. Your Gorman-Rupp distributor needs this information when you require parts or service.

Pump Model:

Serial Number:

## WARRANTY INFORMATION

The pump warranty is provided as part of Gorman-Rupp's support program for customers who operate and maintain their equipment as described in this manual and other accompanying literature. Please note that should the equipment be abused or modified to change its performance beyond the original factory specifications, the warranty will become void and any claim will be denied.

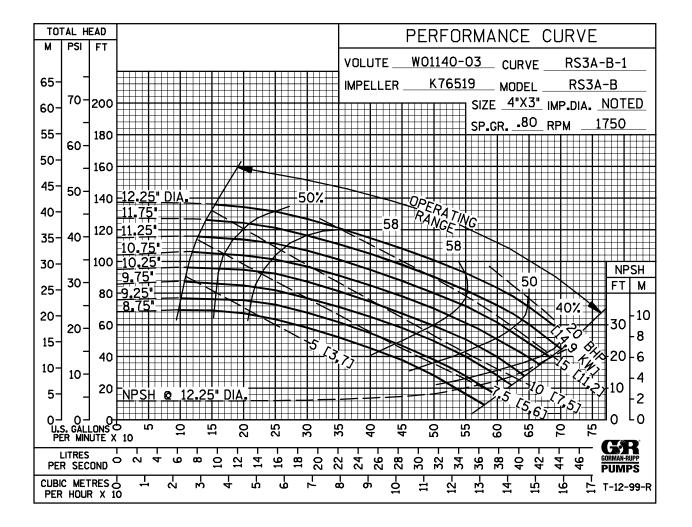
## **PERFORMANCE CURVES**

The performance curves on the following page are based on 70° F ( $21^{\circ}$  C) clear water at sea level, corrected to 0.80 specific gravity, with minimum suction lift. Since pump installations are seldom identical, your performance may be different due to such factors as viscosity, specific gravity, elevation, temperature, and impeller trim.

If your pump serial number is followed by an "N", your pump is **NOT** a standard production model. Contact the Gorman-Rupp Company to verify performance or part numbers.

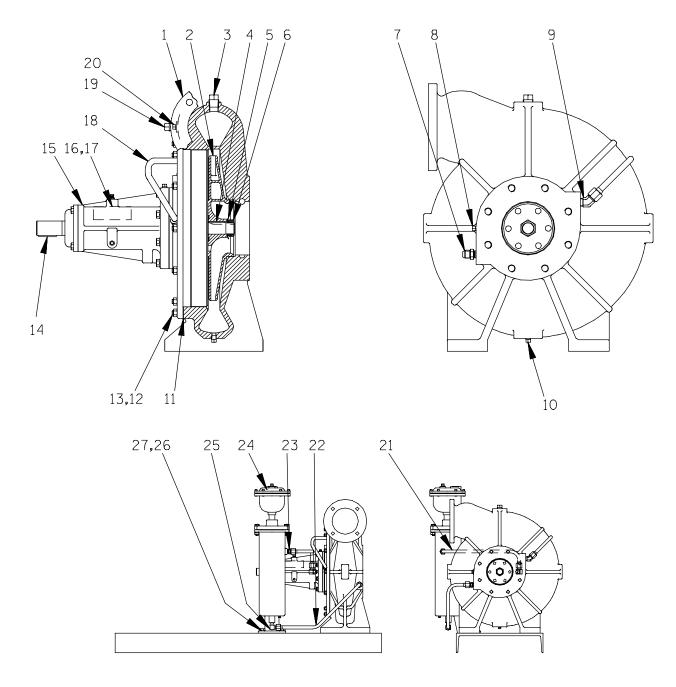


Pump speed and operating condition points must be within the continuous performance range shown on the curve(s). This Page Intentionally Blank



Performance Curves – Model RS3A31–BAR

## RS3A31-BAR S/N 1189289 Up PUMP ISSUE 2



# THE GORMAN-RUPP COMPANY • MANSFIELD, OHIO

GORMAN-RUPP OF CANADA LIMITED • ST. THOMAS, ONTARIO, CANADA

v Company

Printed in U.S.A.

Page 125.3 A4.7

05/24/99

 $^{\textcircled{O}}$ Copyright by the Gorman-Rupp Company

В

#### S/N 1189289 Up PUMP ISSUE 2

## PARTS LIST Pump Model RS3A31–BAR

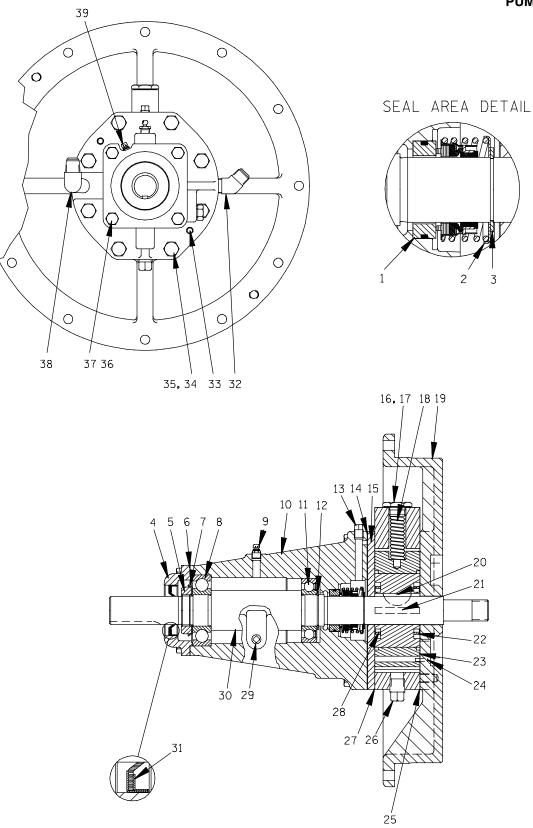
If your pump serial number is followed by an "N", your pump is **NOT** a standard production model. Contact the Gorman-Rupp Company to verify part numbers.

ITEM NO.	PART NAME	PART NUMBER	MAT'L CODE	QTY	ITEM PART NAME PART NO. NUMBER	MAT'L CODE	QTY
1	PUMP CASING	W01140-03	11010	1	22 RETURN TUBE ASSY 46335-0	75	1
2 *	IMPELLER	38623-530	13048	1	23 CONNECTOR 25812-2	14	1
3	PIPE PLUG	P08	15079	1	24 ● AIR RELEASE VALVE GRP33-0	06A	1
4 *	IMPELLER KEY	K79329-23	15990	1	25 MALE ELBOW 25812-0	11	1
5	BRG LOCKWASHER	23962-506		1	26 HEX HD CAPSCREW B0805	15991	2
6	IMPELLER NUT	K75776	15111	1	27 LOCKWASHER J08	15991	2
7	CONNECTOR	25812-214		1			
8	PIPE PLUG	P02	15079	1	NOT SHOWN:		
9	MALE ELBOW	25812-161		1	* SUCT FLANGE GASKET N14147	18000	1
10	PIPE PLUG	P02	15079	1	* DISCH FLANGE GASKET 11589GA	18000	1
11 *	PUMP CASING GASKET	N14146	20000	1	SUCTION STICKER 6588AG		1
12	STUD	C0606	15991	12	ROTATION DECAL 2613M		1
13	HEX NUT	D06	15991	12	LUBE DECAL 38816-0	31 ———	1
14 *	SHAFT KEY	N0406	15990	1	INSTRUCTION TAG 38817-0	11	1
15	BRG HOUSING ASSY	44143-041		1	DISCHARGE STICKER 6588BJ		1
16	NAME PLATE	2613DZ	13990	1	G-R DECAL GR-03		1
17	DRIVE SCREW	BM#04-03	17000	2	BEARING TAG 6588ABB		1
18	PRIMING TUBE ASSY	46335-085		1			
19	PIPE PLUG	P06	15079	1	OPTIONAL:		
20	PIPE PLUG	P02	15079	1	SUCT/DISCH FLANGES K33850		1
21	DISCHARGE TUBE ASSY	46335-074		1	BRONZE IMPELLER T06235-	22 14150	1

\* INDICATES PARTS RECOMMENDED FOR STOCK

↑ ALL ROTO-PRIME<sup>™</sup> IMPELLERS ARE TRIMMED.

• SEE ACCOMPANYING LITERATURE FOR INDIVIDUAL PARTS, MAINTENANCE AND REPAIR.



THE GORMAN-RUPP COMPANY • MANSFIELD, OHIO Printed in U.S.A.

GORMAN-RUPP OF CANADA LIMITED • ST. THOMAS, ONTARIO, CANADA

3 of 5

В

©Copyright by the Gorman-Rupp Company

## RS3A31-BAR

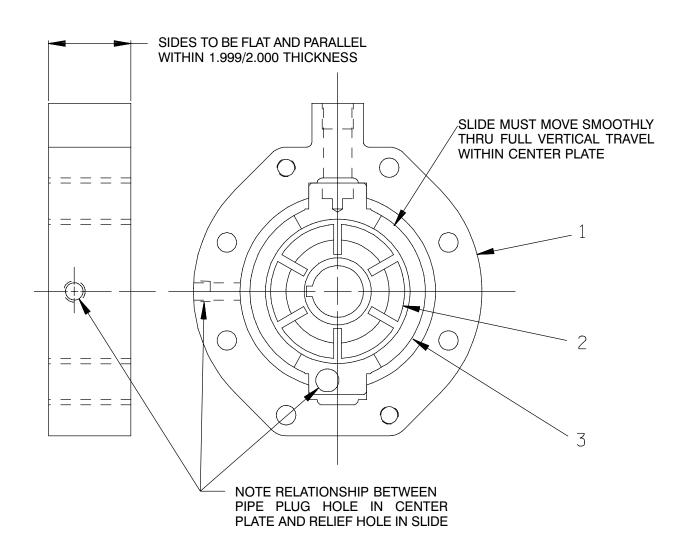
#### S/N 1189289 Up PUMP ISSUE 2

ITEM PART NAME NO.	PART NUMBER	MAT'L CODE	QTY	ITEM NO.	PART NAME	PART NUMBER	MAT'L CODE	QTY
1 * SEAL ASSEMBLY	25271-192		1	26	PIPE PLUG	P06	15079	1
2 SPRING HOLDER	25273-266		1	27 <sup>&gt;</sup>	CENTER PLATE GASKE	T N14145	18010	1
3 SEAL SNAP RING	S700		1	28	ROTOR BLADE SPACEF	K74031	15030	1
4 BEARING CAP	N14130	10010	1	29	PIPE PLUG	P02	15079	1
5 BEARING LOCK NUT	S301		1	30 <sup>&gt;</sup>	IMPELLER SHAFT	R10123	15010	1
6 * BEARING CAP GASK	ET K74033	18000	1	31 <sup>&gt;</sup>	← OIL SEAL	25227-230	)	1
7 TAB WASHER	S302		1	32	MALE ELBOW	25812-161		1
8 * OUTBOARD BEARING	G 23282–008		1	33	DOWEL PIN	21133-076	6	2
9 AIR VENT	S2162		1	34	HEX HD CAPSCREW	B0615	15991	8
10 BEARING HOUSING	T02990	11010	1	35	LOCKWASHER	J06	15991	8
11 * BALL BEARING	23257-012		1	36	HEX HD CAPSCREW	B0504	15991	4
12 BEARING RET RING	S248		1	37	LOCKWASHER	J05	15991	4
13 PIPE PLUG	P02	15079	1	38	MALE ELBOW	25812-011		1
14 $*$ Spacer plate gasi	KET N14144	18000	1	39	AIR VENT	S2162		1
15 SPACER PLATE	N14129	11010	1					
16 PRESS REG SPRING	CAP K68064	15991	1	OPTIC	DNAL:			
17 * SPRING CAP GASKE	T K86067		1		SST IMPELLER SHAFT	R10769	17080	1
18 * PRESS REG SPRING	K74119		1		TEFLON SEAL ASSY	25271-743	3	1
19 BODY COVER	T02985B-01	11010	1		OIL LUBE BEARING	44143-103	3	1
20 * ROTOR WOODRUFF	KEY K74041	15990	1		HOUSING ASSEMBLY			
21 $*$ ROTOR BLADE	K79300-21		6		INBOARD BEARING	S310		1
22 ROTOR BLADE SPAC	ER K74031	15030	1		OUTBOARD BEARIN	G 23275-008	3	1
23 GROUP GRIND	42212-012		1		OIL CUP	26713-051		1
24 $*$ Locating Pin	21154-666		1		GROUP GRIND WITH	LK05267		1
25 † CENTER PLATE GAS	KET N14145	18010	2		C.I. ROTOR			

PARTS LIST 44143–041 Bearing Housing Assembly

\* INDICATES PARTS RECOMMENDED FOR STOCK

- † 2 GASKETS REQUIRED WHEN ROTOR OR SLIDE IS THICKER THAN CENTER PLATE.
- ALL OTHER COMPONENTS SAME AS STANDARD BEARING HOUSING ASSEMBLY.



## PARTS LIST 42212–012 Group Grind

ITEM NO.	PART NAME	PART NUMBER	MAT'L CODE	QTY
1	CENTER PLATE	NOT AVAILABLE		1
2	ROTOR	NOT AVAILABLE		1
3	SLIDE	NOT AVAILABLE		1

**NOTE:** THE GROUP GRIND MUST BE REPLACED AS A COMPLETE UNIT: INDIVIDUAL PIECE PARTS ARE NOT SOLD SEPARATELY.

## THE GORMAN-RUPP COMPANY • MANSFIELD, OHIO

GORMAN-RUPP OF CANADA LIMITED • ST. THOMAS, ONTARIO, CANADA Printed in U.S.A.

В

©Copyright by the Gorman-Rupp Company

110 4

5 of 5

For U.S. and International Warranty Information, Please Visit www.grpumps.com/warranty or call: U.S.: 419–755–1280 International: +1–419–755–1352

For Canadian Warranty Information, Please Visit www.grcanada.com/warranty or call: 519-631-2870

THE GORMAN-RUPP COMPANY 

MANSFIELD, OHIO GORMAN-RUPP OF CANADA LIMITED 

ST. THOMAS, ONTARIO, CANADA